# Building the Wendelstein 7-X

Antonio Gittens, MEng Candidate Lavender Zhang, MEng Candidate Marina Freire-Gormaly, MASc antonio.gittens@mail.utoronto.ca laviez@gmail.com marina.freire.gormaly@gmail.com

27-Sep-2014

#### Outline

- Background
- Why is the W7-X project interesting?
- Lessons learned
- Summary

# Background

- W7-X is a stellarator-type nuclear fusion reactor
- First attempt to optimize large-scale stellarators
  - Key step in developing commercial power generators
- Located in Greifswald, Germany at the Max Planck Institute for Plasma Physics
- Launched in 1996, commissioning started in May 2014

3

# Background



Source: http://www.hazemsakeek.net/ar/?p=5305

### Key Project Challenges

- Unique toroidal shape not seen in other reactors
  - Required a new and complex design
- Novel materials and manufacturing processes
  - · Suppliers had to invent much of what was needed
- High standards and tight tolerances
- Final product is an experimental research facility

5

#### Lesson 1: Schedule Planning

- Tight Schedules Impractical with Unproven Designs
  - Structural supports required several design changes
  - Estimates were unrealistically low
  - · Little contingency was included
- Design changes are inevitable
  - Schedule must consider level of confidence in estimates



Source: http://www.iter.org/doc/www/ content/com/Lists/Stories/ Attachments/680/ITER\_W7X.pdf

#### Lesson 2: Stakeholder Management

- Involving New Stakeholders Can Bring More Resources
  - New magnetic coils were needed but not in budget
  - U.S. research interest in stellarators was increasing
  - Offered Americans partnership in research in exchange for \$9M in new coils
- Monitoring developments of neutral, low-interest, low-power stakeholders could pay off

7

#### Lesson 3: Stakeholder Management

- Find Non-Monetary Incentives for Reluctant Stakeholders
  - W7-X was high-risk for suppliers so costs are high
  - Suppliers needed to be EU-Approved to get other fusion contracts
  - · Offered non-approved suppliers a path to approval
- Creativity can reveal a cheap way to shift engagement levels

#### Lesson 4: Risk Management



Sources: http://www.dw.de/babcock-files-for-insolvency-but-talks-continue/a-588129, http://www.wsws.org/en/articles/2002/07/borg-j24.html, http://news.bbc.co.uk/2/hi/business/2096953.stm

9

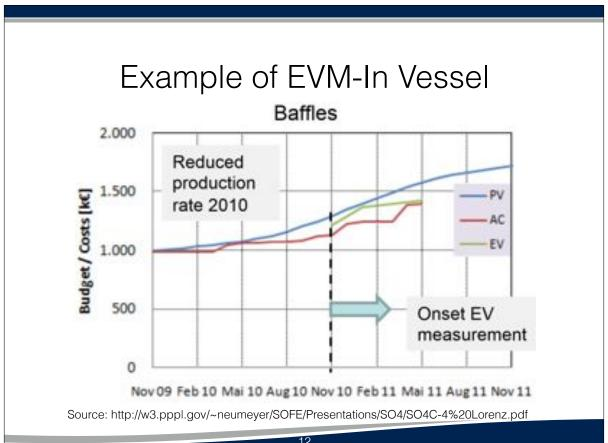
#### Lesson 4: Risk Management

- Incomplete Risk Assessment Could Jeopardize Schedule
  - Babcock Borsig led consortium of coil manufacturers
  - Declared bankruptcy in 2002
  - Signs of financial difficulty well before contracts were finalized
- May be better to split contracts across firms
  - · Mitigates risk but doesn't avoid it

#### Lesson 5: Cost Management

- Earned Value Management Tools Should be Used to Monitor and Control the Project
  - W7-X adapted EVM tools to their project needs
  - A separate EVM tool for Assembly, Diagnostic Engineering and In-Vessel components

EVM for Assembly	EVM for Diagnostics	EVM for In-Vessel
Monthly	Weekly	Monthly
Tracked internal and	Tracked progress	Tracked Internal and
external workforce	against design hours	External hours
Work Packages assigned	Milestone monitoring	Timescale of years (e.g.
to 'units' within the	system with monthly	2006-2011 for plasma
Assembly Plan	management meeting facing baffles)	



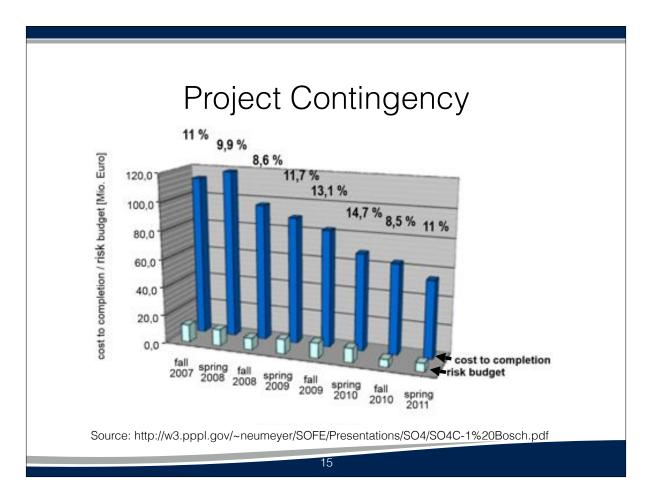
#### **EVM Tool Implementation**

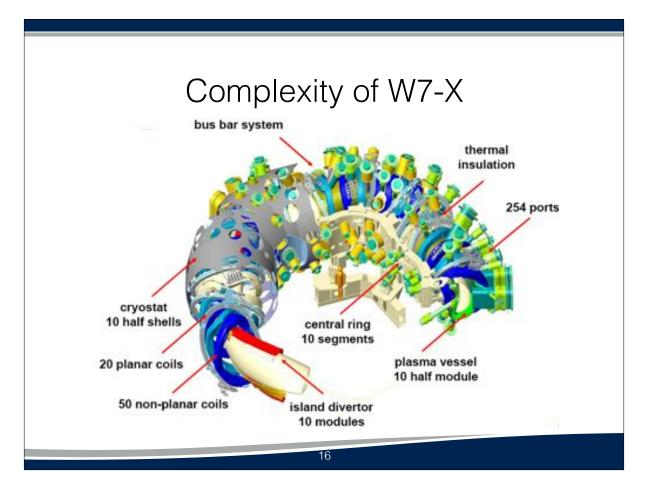
- Implement early in the project
- Maintain high data quality of EVM inputs
- Clear definition of 'earning rules' for each activity
- EVM tool should interface with other project tools

13

#### Lesson 6: Cost Management

- Minimize Cost Overruns Through Effective Contingency Planning and Less Optimistic Estimates
  - Cost increases and delays damage relations with funding agencies and public
  - Use appropriate contingency reserves to avoid constant re-planning
  - Contingency reserves can expedite decision making





#### Lesson 7: Communication Management

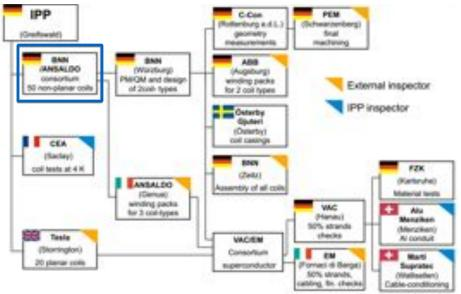
- Complex Systems Built by International Teams Require Effective Communication Channels
  - Use virtual teams to bring expertise to the project
  - Information management tools should be flexible
  - W7-X used over 600 companies
  - Need a clear work breakdown structure



Source: http://w3.pppl.gov/~neumeyer/SOFE/ Presentations/SO4/SO4C-1%20Bosch.pdf

17

#### W7-X Coils – European Consortium



Source: http://w3.pppl.gov/~neumeyer/SOFE/Presentations/SO4/SO4C-1%20Bosch.pdf

#### Lesson 8: Scope Management

- Small Scope Creep Leads to Big Overall Changes
  - Complex structure, large number of components
  - Inter-connected, co-dependent design
  - High precision, tight tolerance work
  - Schedule & cost overran as the project better understood technical requirements and risks

19

#### Lesson 9: Quality Management

- Use Quality Assurance Plans to Control All the Work and Test Steps
  - Based on ISO 9001 Standard
  - Multiple levels of Quality Management
    - Highly skilled project team
    - Qualified manufacturers to construct the components
    - Certified QA Inspectors
  - Structured gated approval process for each step of design, manufacturing and assembly

#### Summary

- W7-X faced many technical and financial challenges
- Allocate realistic schedule & cost contingencies
- Conduct thorough risk assessment
- Apply EVM tools from the beginning
- · Practise effective communication & quality management
- Assembly of W7-X will be complete by the end of 2014.
  First plasma is scheduled for 2015

21

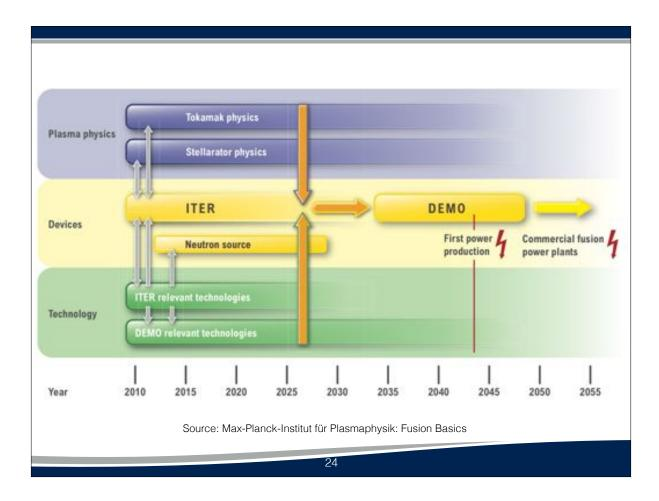
#### Questions



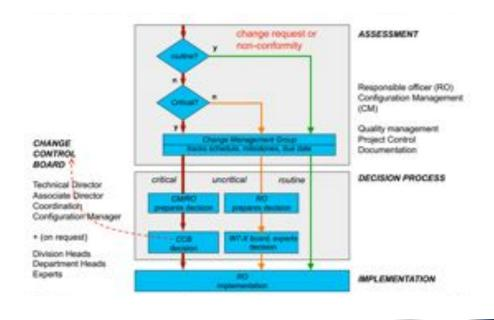
# Super conducting coils



Source: http://w3.pppl.gov/~neumeyer/SOFE/Presentations/SO4/SO4C-1%20Bosch.pdf



#### Lesson 11: Change Management



25

#### Lesson 11: Change Management

- Change request must be investigated thoroughly and implemented quickly if appropriate
  - Each change may affect scope, schedule, cost, quality, and risk
  - Design changes in the design phase should be implemented quickly before building starts
  - Management process changes welcome during the execution of the project as project team learns more of the project with increasing certainties